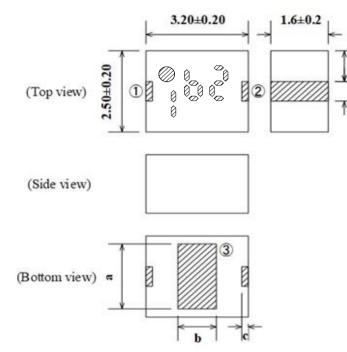
Product Information

1. Type No. HMD6162B

2. Dimension (Unit : mm)



Control No. : ARP-4616200-G 1

Issued on

May 15, 2024

Measured Data

RoHS Compliant Part

Terminal		
(1)	Input	
2	Output	
3	GND	

Terminal Dimensions		
а	2.00 Typ.	
b	1.20 Typ.	
с	0.30±0.15	
d	0.60±0.20	
e	0.95 Typ.	

3. Electrical characteristics

Parameters					Specification	Measured	Unit	Remark
Frequency range		3200-4000	-	MHz				
Nominal Impedance		50	-	ohm				
Insertion loss a	at 25d	egC.			1.5 Max.	1.01	dB	
Ripple					1.2 Max.	0.50	dB	
V.S.W.R.					1.67 Max.	1.24		
	at	1 MHz	-	3000 MHz	20 Min.	25.8	dB	
Attenuation	at	4320 MHz	-	4525 MHz	7 Min.	13.9	dB	
	at	5045 MHz	-	5450 MHz	20 Min.	42.8	dB	
[[at	8845 MHz	-	12000 MHz	20 Min.	37.3	dB	

4. Note

- 4.1 Operating Temperature Range
- 4.2 Storage Temperature Range before soldering in taping package
- 4.3 Standard Reel Quantity

: -40 to +85 deg C. : -20 to +35 deg C.

: 2,000 pcs (per reel, per bag)

Approved by	Confirmed by	Raised by	
Y. Imai	S.Suzuki	R.Takahashi	

SOSHIN ELECTRIC CO., LTD.

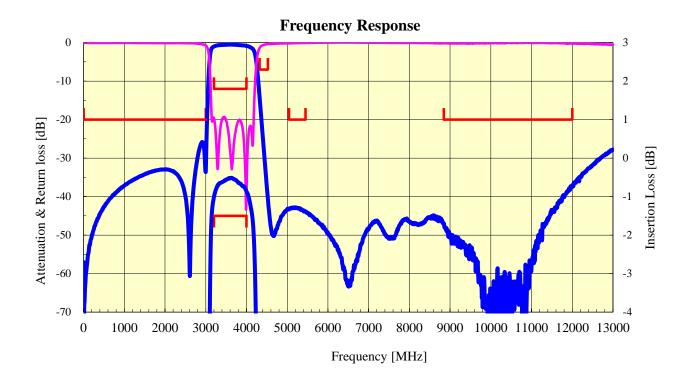
Product Information

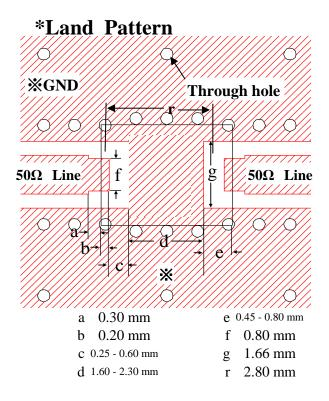
5. Representative characteristics

Measured Data

Control No. : ARP-4616200-G 2

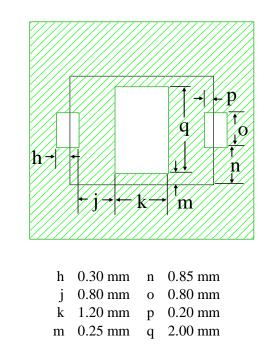
Issued on May 15, 2024





6. Recommended Land Pattern

*Resist Pattern



Issued on

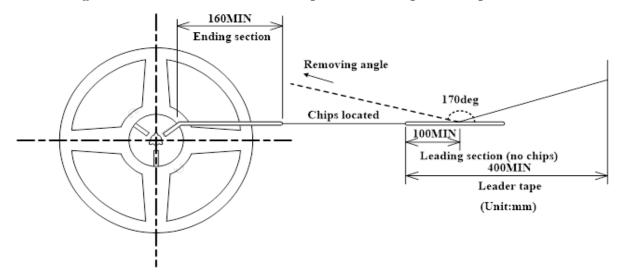
May 15, 2024

7. Packing method

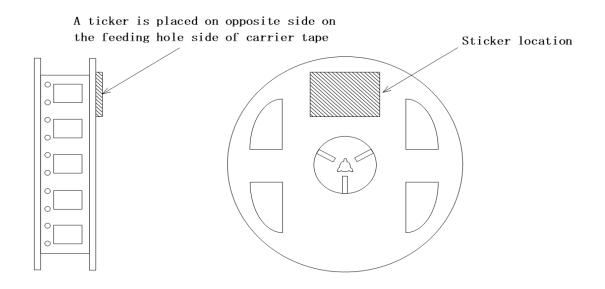
7. 1 Taping conditions

Taping conditions are shown below. Refer to IEC60286-3

- (1) Tape must be wound clockwise with the feeding hole coming to the right hand side.
- (2) Top cover tape must not cover feeding holes of carrier tape and/or show out of carrier tape.
- (3) A blank section carrying no chips of a length of 160mm min. on ending section and 100mm min. on leading section must be provided.
- (4) A leading section of 400mm min. must be provided on top cover tape.

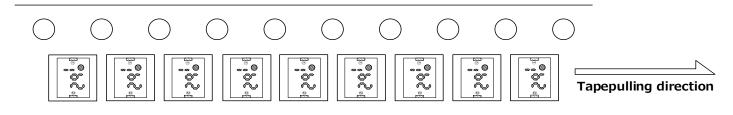


- (5) To end tape winding, the leading section of top cover tape must be stuck on a side of a reel with adhesive tape.
- (6) Removing force of top cover tape in the unwinding with an angle of 170 degrees between the removed side of a reel and carrier tape must be 0.1 to 1.0N.
- (7) When the embossed tape is turned upside down with the sealing tape peeled off, the filter body inside of the tape must fall off and the mounter must not cause a take-up mistake.
- (8) A sticker carrying Soshin product №, quantity, lot №, inspection date is to be placed on the specified side of reels. And Lot No. means our production control number. The shipment records are available if requested.

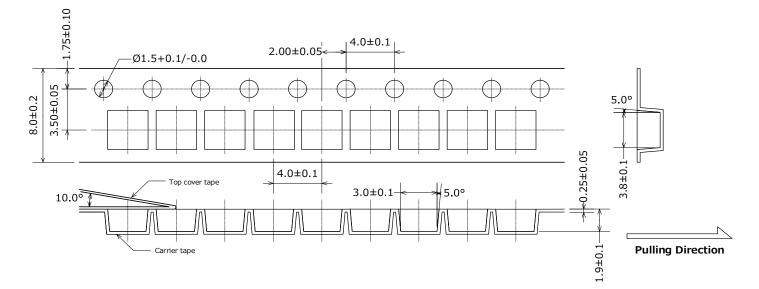


Product Information	Control No. : ARP-4616200-G 4		
r touuct intormation	Issued on	May 15, 2024	

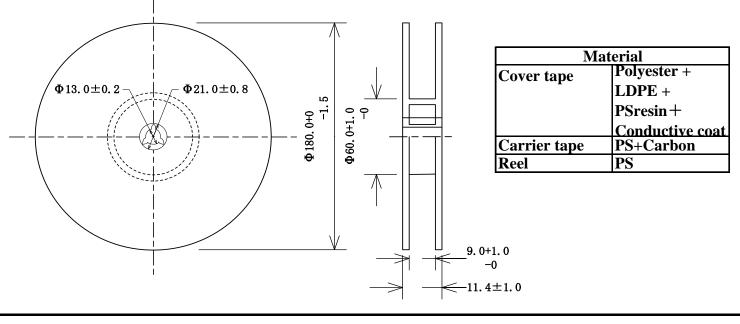
(9) Product orientation must be consistent. Products must not be positioned out of the mounting location.



- (10) A taping reel must be sealed in a plastic bag, individually.
- (11) Tape-packaged quantity The quantity is 2,000 pcs per single tape-package as a rule.
- 7. 2 Dimensions of the carrier tape (Unit : mm)



7. 3 Carrier tape reel dimensions (Unit : mm)



SOSHIN ELECTRIC CO., LTD